Valor Portrait DV—Venting, Co-Linear Conversion

Dec 2022 1/2

Co-Linear Vent Installations into Existing Solid-Fuel Burning Fireplaces and Chimneys

Co-linear adapter may be installed as top or rear facing outlet. See fireplace's installation manual.

- Co-linear and co-axial venting may be combined in a single venting system provided converstion is done only once using approved components and maintaining proper clearances;
- Three-inch liners may only be installed into solidfuel burning fireplaces and chimney systems (no combustible construction);
- The appliance must not be connected to a chimney flue serving a separate solid-fuel burning appliance;
- Restrictors not required for co-linear sidewall venting with less than 5'-0" vertical rise. For restrictor settings beyond 5'-0" refer to chart in fireplace's installation manual.

* May be extended beyond 5'-0". Refer to 720SWK

Sidewall co-linear installation into existing F/P using 720SWK—for units with logs, rocks, driftwood ONLY.

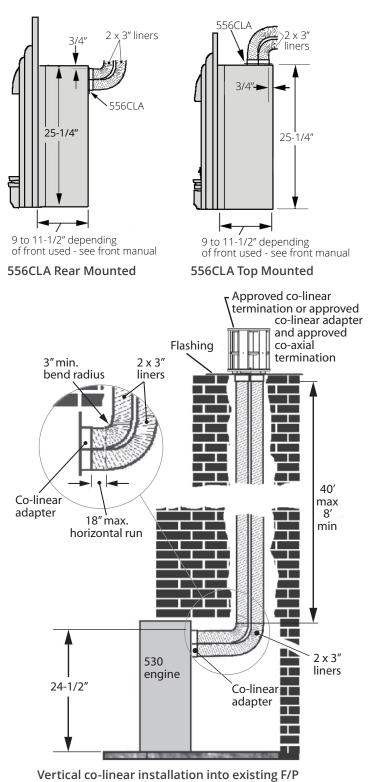
720SWK Terminal

Min. 3'-0"

*Max.5'-0"

May be used with top or rear outlet (requires 556CLA Co-Linear Adapter)

installation instructions.



Valor Fireplaces • 190—2255 Dollarton Highway • North Vancouver, BC • V7H 3B1 Tel: 604.984.3496 or 1.800.468.2567 • Fax: 604.984.0246 or 1.800.268.0333

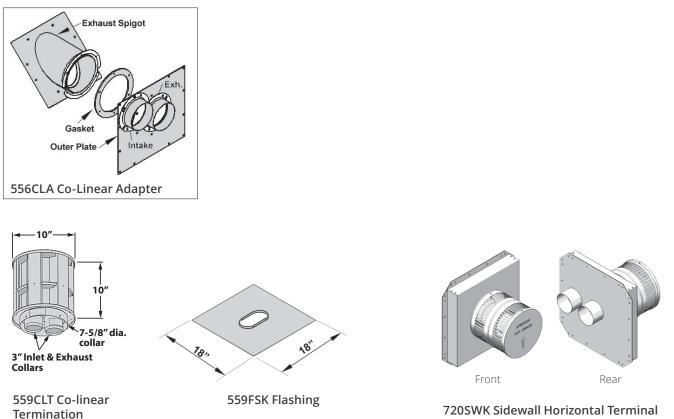
3″ min. Bend Radius

3" Liner

Valor Portrait **DV**—Venting, Co-Linear Conversion

Dec 2022 2/2

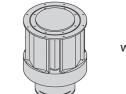
Co-Linear Venting Components



720SWK Sidewall Horizontal Terminal (for logs, rocks, driftwood units ONLY)

Alternate to 556CLA/559CLT/559FSK Conversion for vertical terminations





Co-Axial-to-Co-Linear Adapter

Co-axial Terminal Cap

