

FIRE ASS SERIES





# Valor L1 LINEAR FIREPLACE™

Please refer to the complete L1 (1500I) product manual before installation

#### L1 FIREPLACE COMPONENTS

	_				
ENGINES	1500IN		Direct Vent L1 Series Engine NG		
	1500IP		Direct Vent L1 Series Engine LPG		
		1500NGK	Conversion Kit to NG		
		1500PGK	Conversion Kit to LPG		
FUEL	1505DWK		Long Beach Fire - Driftwood and River Rock		
	1506DRK		Decorative Rock Kit (optional rock accessory kit for the 1505DWK)		
	1510DGM		Murano Decorative Glass Fire - (Black & Azura Decorative Glass)		
	1512MBS		Murano Beaded Glass Fire - (Clear Beaded Glass)		
LINERS	1515FBL		Fluted Black Liner		
	1520FSL		Fluted Sand Liner		
	1525EBL		Enamel Black Liner		
	1525EBL-03		Ceramic Infill Panels for the 1525EBL (see manual for requirements)		
SURROUNDS/ACCESSORIES	1550LSB		3.5" Surround - Black		
	1550LSZ		3.5" Surround - Bronze		
	1550LSP		3.5" Surround - Brushed Nickel		
	1555LFB		Finishing Trim Black - 1"		
	1565LLK		Lighting Kit (not recommended for use with the 1525EBL)		
	1570RCS		GRC Concrete Surround Kit - Sandstone		
	1595CFK		Circulating Fan Kit (Reduces temperature above unit where desired)		
	GV60BRK		Bedroom Kit - with automatic 1 hour shutdown		
	GV60NTK		Valor EasyFire handheld remote control (turn pilot on/off & adjust flame)		
	1270RBK		Valor Remote Blower Kit		

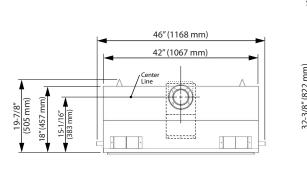
# MODEL/FUEL

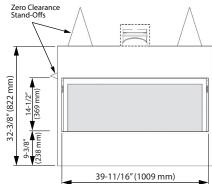
OEL	Model	Fuel	Max. Input BTU/hr	Min. Input BTU/hr	EnerGuide Rating**	Max. Output** (w/out fan) BTU/hr
,F	1500IN	NG	30,000	16,000	65.77%	21,705
JEI	1500IP	LPG	28,000	15,000	66.45%	20,409

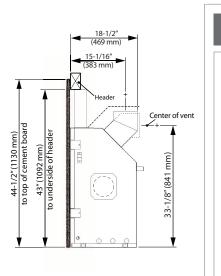
Certified to ANSI Z21.88a-2012/ CSA 2.33a-2012 Vented Gas Fireplace Heater American National Standard CGA - 2.17-91 Gas Fired Appliances for use at High Altitudes

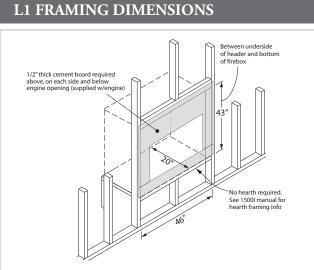
\*\* EnerGuide Ratings and Outputs have been determined without a fan/blower, using the CSA P4.1-09 test method

#### L1 PRODUCT DIMENSIONS









**ABOUT OUR EFFICIENCY RATINGS** - All Valor product literature is published using recognized Canadian and US government test methods for determining energy efficiency performance. This ensures our products will perform in your home as rated. Beware of misleading "steady state" efficiency claims made by manufacturers using their own "in-house" test methods. For example - a large difference between an Energuide rating and a "steady state efficiency" may indicate misleading efficiency claims. Visit valorfireplaces.com for more information.

#### **AWARNING**















Designed and manufactured by:

MILES

Copyright Miles Industries Ltd. 2013 Proudly made in North America BRL113E

All product information is accurate at time of printing and is subject to change. Please Note: Printed images may vary from actual product.

Printed on recycled paper



#### LINEAR DESIGN MEETS VALOR PERFORMANCE

Showcasing leading edge design, quality finishes and high efficiency, the L1 Series combines Valor's proven performance with the latest in linear design.

A highly effective radiant and convective heater, the L1 raises "decorative widescreen" fireplace standards. Low turndowns provide hours of comfort, efficiently distributing warmth where you want it - when you want it.

#### VALORSTAT PLUS REMOTE CONTROL - STANDARD FEATURE



Easily select, adjust and program the desired temperature that you want, saving energy and lowering your overall home heating costs.

**Pilot On Demand:** Turn your pilot light **ON** and **OFF** from the handheld remote for years of additional energy savings.

In addition to the ValorStat Plus remote the **Wall Switch Kit** (a standard feature) provides secondary fireplace control.

#### NO POWER, NO PROBLEM

Engineered to circulate air through natural convection, the L1 is highly efficient without a fan - providing reliable heat, even during a power failure.

#### **USE RADIANT HEAT SAFELY**

Fireplace surfaces, in particular the glass viewing window, are extremely hot during operation and will remain hot for a period of time after the fireplace is turned off. Contact with the hot glass can cause severe burns.

Close adult supervision is required if there are young children, or at-risk individuals in the house. Included with your purchase, a Valor Barrier Screen is recommended at all times. Install an approved aftermarket safety gate to keep toddlers, young children and at-risk individuals a safe distance from the fireplace.

For more information please visit www.valorfireplaces.com/safety.



## LONG BEACH FIRE

520ESI Elutad Sand Linar 87 1550I S7 3 5" Surround in Bran



1505DWK Long Beach Fire

1505DWK Long Beach Fire

1515FBL Fluted Black Liner & 1550LSB 3.5" Surround in Black



1505DWK Long Beach Fire

1525EBL Enamel Black Liner & 1555LFB 1" Finishing Trim in Bla

Over time, coastal shores form natural landscapes. Changing tides welcome dramatic weather, continuously evolving unique ecosystems. The Long Beach fire portrays raw, coastal elements, welcoming you to a state of warmth and relaxation.

"Fire on water" inspired the Murano design - a tribute to centuries of Italian artisan glassmakers. Black and azura decorative glass illuminates flames within, casting reflections on a stunning glass base (1510DGM).

Murano fire also available in a clear beaded glass design (1512MBS - bottom right image).



### MURANO GLASS FIRES



1510DGM - Murano Decorative Glass Fire with Glass Base



1510DGM - Murano Decorative Glass Fire with Glass Base 1515FBL Fluted Black Liner & 1550LSB 3.5" Surround in Black



1512MBS - Murano Beaded Glass Fire

1525EBL Enamel Black Liner & 1550LSP 3.5" Surround in Brushed Nick